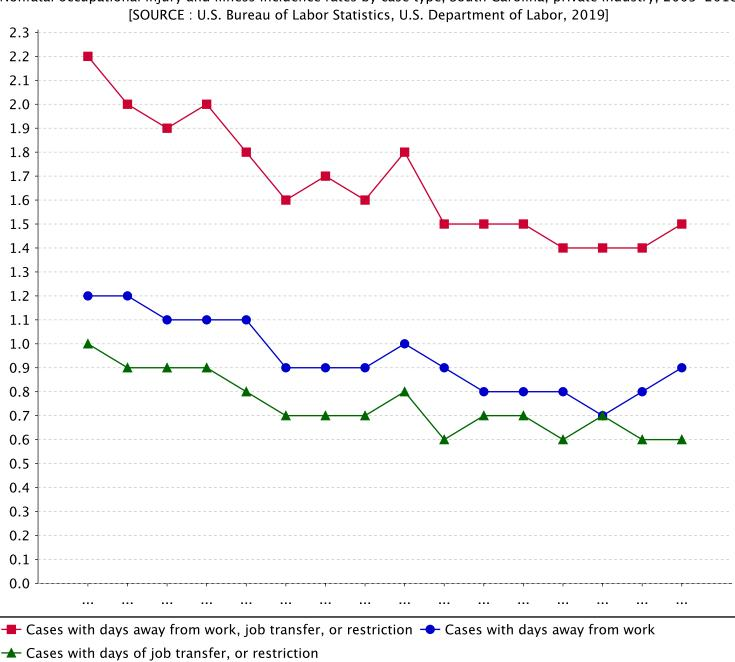
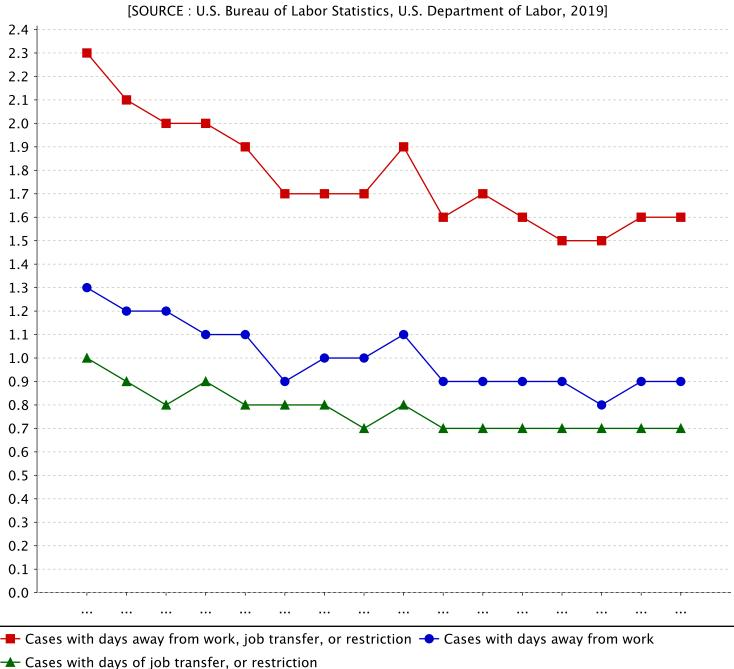
Year	Cases with days away from work, job transfer, or restriction	Cases with days away from work	Cases with job transfer, or restriction
2003	2.2	1.2	1.0
2004	2.0	1.2	0.9
2005	1.9	1.1	0.9
2006	2.0	1.1	0.9
2007	1.8	1.1	0.8
2008	1.6	0.9	0.7
2009	1.7	0.9	0.7
2010	1.6	0.9	0.7
2011	1.8	1.0	0.8
2012	1.5	0.9	0.6
2013	1.5	0.8	0.7
2014	1.5	0.8	0.7
2015	1.4	0.8	0.6
2016	1.4	0.7	0.7
2017	1.4	0.8	0.6
2018	1.5	0.9	0.6



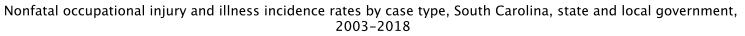
Nonfatal occupational injury and illness incidence rates by case type, South Carolina, private industry, 2003-2018

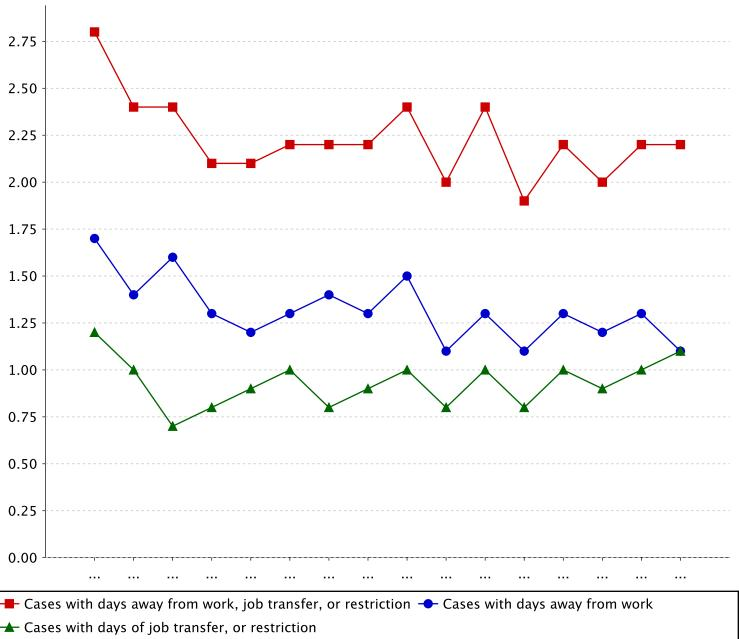
Year	Cases with days away from work, job transfer, or restriction	Cases with days away from work	Cases with job transfer, or restriction
2003	2.3	1.3	1.0
2004	2.1	1.2	0.9
2005	2.0	1.2	0.8
2006	2.0	1.1	0.9
2007	1.9	1.1	0.8
2008	1.7	0.9	0.8
2009	1.7	1.0	0.8
2010	1.7	1.0	0.7
2011	1.9	1.1	0.8
2012	1.6	0.9	0.7
2013	1.7	0.9	0.7
2014	1.6	0.9	0.7
2015	1.5	0.9	0.7
2016	1.5	0.8	0.7
2017	1.6	0.9	0.7
2018	1.6	0.9	0.7



Nonfatal occupational injury and illness incidence rates by case type, South Carolina, all ownerships, 2003-2018

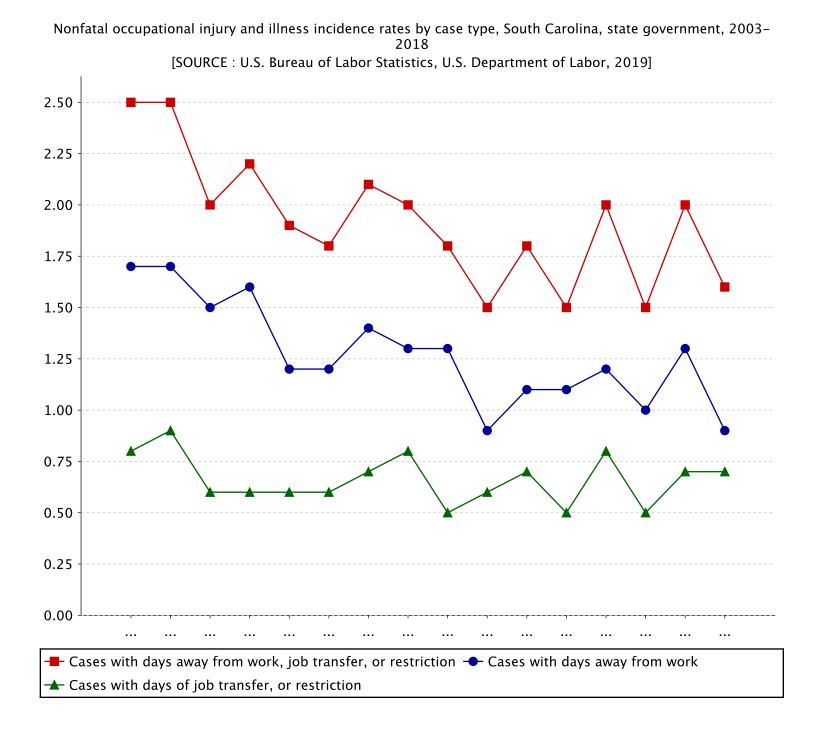
Year	Cases with days away from work, job transfer, or restriction	Cases with days away from work	Cases with job transfer, or restriction
2003	2.8	1.7	1.2
2004	2.4	1.4	1.0
2005	2.4	1.6	0.7
2006	2.1	1.3	0.8
2007	2.1	1.2	0.9
2008	2.2	1.3	1.0
2009	2.2	1.4	0.8
2010	2.2	1.3	0.9
2011	2.4	1.5	1.0
2012	2.0	1.1	0.8
2013	2.4	1.3	1.0
2014	1.9	1.1	0.8
2015	2.2	1.3	1.0
2016	2.0	1.2	0.9
2017	2.2	1.3	1.0
2018	2.2	1.1	1.1





[SOURCE : U.S. Bureau of Labor Statistics, U.S. Department of Labor, 2019]

Year	Cases with days away from work, job transfer, or restriction	Cases with days away from work	Cases with job transfer, or restriction
2003	2.5	1.7	0.8
2004	2.5	1.7	0.9
2005	2.0	1.5	0.6
2006	2.2	1.6	0.6
2007	1.9	1.2	0.6
2008	1.8	1.2	0.6
2009	2.1	1.4	0.7
2010	2.0	1.3	0.8
2011	1.8	1.3	0.5
2012	1.5	0.9	0.6
2013	1.8	1.1	0.7
2014	1.5	1.1	0.5
2015	2.0	1.2	0.8
2016	1.5	1.0	0.5
2017	2.0	1.3	0.7
2018	1.6	0.9	0.7



Year	Cases with days away from work, job transfer, or restriction	Cases with days away from work	Cases with job transfer, or restriction
2003	3.0	1.7	1.4
2004	2.3	1.3	1.0
2005	2.5	1.7	0.8
2006	2.0	1.1	0.9
2007	2.2	1.2	1.0
2008	2.5	1.3	1.2
2009	2.3	1.3	0.9
2010	2.3	1.3	0.9
2011	2.7	1.5	1.2
2012	2.1	1.2	0.9
2013	2.6	1.4	1.2
2014	2.1	1.1	1.0
2015	2.3	1.3	1.0
2016	2.2	1.2	1.0
2017	2.3	1.3	1.0
2018	2.5	1.2	1.2

